MERMAID MARITIME PUBLIC COMPANY LIMITED ("MMPLC")

Analyst Presentation Q3/2008 (30 June 2008)

26 August 2008







Disclaimer



- The information in this presentation may not be forwarded or distributed to any other person and may not be reproduced in any manner whatsoever. Any forwarding, distribution or reproduction of this information in whole or in part is unauthorised.
- This presentation contains certain forward looking statements and forward-looking financial information. Such statements and financial information are based on certain assumptions and involve known and unknown risks, uncertainties and other factors which may cause the actual results, performance or achievements of Mermaid Maritime Public Company Limited ("MMPLC" or the "Company") to be materially different from those forecast. The inclusion of such statements and information should not be regarded as a representation, warranty or prediction with respect to the accuracy of the underlying assumptions by the Company, or any other person, or that the forecast results will or are likely to be achieved.
- This presentation is for information purposes only and does not constitute or form part of an offer, solicitation or invitation of any offer, to buy or subscribe for any securities, nor should it or any part of it form the basis of, or be relied in any connection with, any contract or commitment whatsoever.





- Analysis of consolidated P&L statement
- Segmental analysis
 - Mermaid Drilling (MDL)
 - Mermaid Offshore Services (MOS)
- Financial ratios and debt repayment schedule
- Analysis of consolidated balance sheet

Analysis of consolidated P&L statement







Consolidated P&L statements Period: Q3/07 vs Q3/08 vs Q2/08 (3 months period)



	Q3/07 30/6/07	Q3/08 30/6/08	Q2/08 31/3/08	Increase (decrease) between Q3/08 vs Q2/08		
	Baht'000	Baht'000	Baht'000	Baht'000	%	Ref.
Service income	1,186,143	1,435,298	1,075,050	360,248	34%	A
Cost of services	(874,554)	(1,021,338)	(734,390)	286,948	39%	В
Gross profit from sales and services	311,589	413,960	340,660	73,300	22%	
Service and administrative expenses	(73,653)	(183,430)	(296,023)	(112,593)	(38%)	С
Interest income	7,539	4,663	3,309	1,354	41%	
Gain/(loss) on exchange rates	14,317	225,816	(16,077)	241,893	1505%	D
Net gain /(loss) on write off equipment	(24,442)	(4,597)	766	5,363	701%	E
Other income	16,784	1,772	70,121	(68,349)	(98)%	F
Operating profit	252,134	458,184	102,756	355,428	346%	5



Consolidated P&L statements Period: Q3/07 vs Q3/08 vs Q2/08 (3 months period)



	Q3/07 30/6/07	Q3/08 30/6/08	Q2/08 31/3/08	Increase (decrease) between Q3/08 vs Q2/08		
	Baht'000	Baht'000	Baht'000	Baht'000	%	Ref.
Share of profit from an associate	-	10,124	7,428	2,696	36%	G
Profit before interest expense and income taxes	252,134	468,308	110,184	358,124	325%	
Interest expenses	(41,629)	(26,794)	(30,789)	3,995	13%	н
Profit before income taxes	210,505	441,514	79,395	362,119	456%	
Income taxes	945	14,580	34,492	19,912	58%	I
Net profit for the period	211,450	456,094	113,887	342,207	300%	
Depreciation and amortisation	125,305	165,881	138,317	27,564	20%	
EBITDA (Including FX Impact)	377,439	624,065	241,073	382,992	159%	
EBITDA (Excluding FX Impact)	363,122	398,249	257,150	141,099	55%	6



Analysis of P&L statement: Q3/08 vs Q2/08



A	Increased significantly as result of: MTR2 return to operation, Baht 158 million, Sesacape Group contribution of Baht 50 million, and MOS's revenue increase of Baht 152 million, (primarily Mermaid Commander 100% utilisation this quarter vs. drydocking in previous quarter. Mermaid Commander operated only 36 days in
В	Micreased mainly from all costs relating to MTR2 and Mermaid Commander, such as depreciation expense and crew costs, are presented as cost in this quarter, rather than admin expense as per previous quarter.
С	Decreased significantly due to MTR2 and Mermaid Command return to operation. So, costs such as crew cost/depreciation are presented as cost of service rather than admin expense.
D	Gain on exchange rate increased significantly due to strengthening of SGD vs THB. (22.63 @ 31 Mar 08 to 24.48 @ 30 Jun 08)
E	Loss on write off equipment mainly from refurbishment MTR2 of Baht 3.8 million.
F	Decreased significantly due to one time insurance claim of Baht 68 million recognized in Q2/08 compared to previous quarter.
G	Share of profit from an associate, WCI, in this quarter was higher than previous quarter due to higher day rates
Н	Decreased relative to loan repayment schedule
I	Positive amount of income tax derived from deferred tax assets recognition from MTR2's loss incurred in this quarter

Segmental analysis









MTR-1 :

- Utilization was 99.3% for the quarter and was 99.9% in July.
- Current contract now expected to be completed in Q3 CY2009.
- Day rate will re-price at end of current contract.
 Discussions initiated with new customers.





⁽³⁾ MTR 2 : Recommenced contract on April 22nd

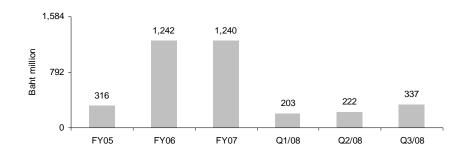
- Current contract now expected to be completed in Q2 CY2010
- Completed extensive refurbishment / upgrade to critical rig components
- Utlization was 28.9%, 67.2% and 99.7% in April, May and June, respectively, and was 99.8% in July.



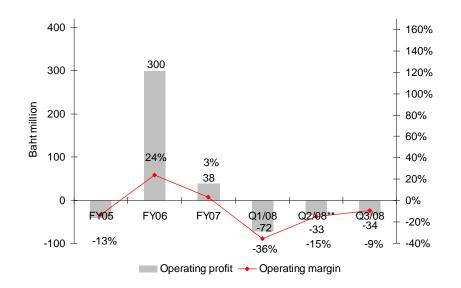
Drilling financial performance continued to lag in Q3, 2008....







Operating profit and margin (Excl. Forex)



**Q2/08 included insurance claim of Baht 68 million

Mermaid Drilling





- Newbuild (KM 1) project on schedule
- Contract award for KM 1 pending
- Dialogue with customers ongoing for additional newbuild rigs
- MTR 1 re-pricing Q3 CY2009 and MTR 2 in Q2 CY2010
- Appointment of new Drilling Manager in August 2008



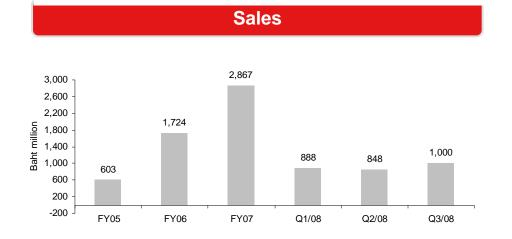


- Tender rig utilization remains high
- Recent fixtures reported at dayrates exceeding US\$120K
- Operator planned activity still identifies long term tender rig shortfall
- Customers have already commenced discussions to secure rigs on completion of current contracts

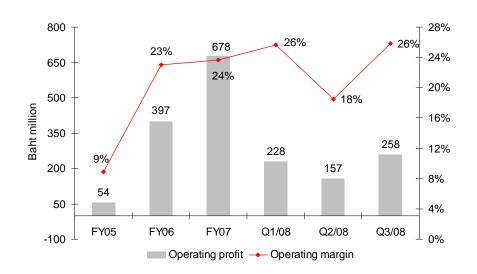


Mermaid Offshore continued its excellent performance in Q3, 2008...





Operating profit and margin (Excl. Forex)



Mermaid Offshore





- Itigh utilization continues in Q3 (FY)
- MOS standards, exemplary safety performance and quality of performance ensure repeat business
- Chinese market continues to secure specialized vessel (DSV) contracts
- Selected long term contracts under review with key customers
- Newbuilds still scheduled for delivery in Q3 and Q4 CY2009
- AME (MOS associate) accepted delivery of newbuild DP2 vessel in August 2008

Financial Ratios and Debt Repayment Schedule









	Q3/08	Q2/08
Average receivable turnover (days)	67	75
Average payable turnover (days)	28	32
Debt to equity ratio (Times)	0.20	0.21
Net asset value per share* (Baht)	17.01	16.19
Debt to EBITDA** (Times)	1.17	1.86
 * using outstanding issued shares at end of period ** equivalent to full year for comparison 		

Retaining financial flexibility to fund future opportunities





As at 30 June 2008, total outstanding long-term debt was equivalent to USD 54,618,559.

Due to repay in years (USD)	FY 2008	FY 2009	FY 2010	FY 2011	FY 2012	FY 2013	FY 2014
Repayment Amount	2,892,264	11,866,155	11,966,155	11,052,645	7,623,341	4,624,000	4,594,000

85% of total debt denominated in USD

Analysis of consolidated balance sheet







Consolidated balance sheets as at 30 June 2008 and 31 March 2008



Assets	30 Jun 08	31 Mar 08	Increase (Dec	Increase (Decrease)	
	Baht'000	Baht'000	Baht'000	%	Ref.
Cash & Deposits	3,237,882	3,796,340	(558,458)	(15%)	I
Trade Debtors	1,315,956	970,097	345,859	36%	II
Related Debtors	184	23	161	700%	
Spare Parts and Inventories	176,278	130,379	45,899	35%	ш
Short-term loan to related party	32,149	30,792	1,357	4%	IV
Other Current Assets	203,729	249,953	(46,224)	(18%)	V
Other L-T Assets	983,798	601,327	382,471	64%	VI
Fixed Assets and Intangible assets	5,668,765	5,277,010	391,755	7%	VII
Total Assets	11,618,741	11,055,921	562,820	5%	20



Consolidated balance sheets as at 30 June 2008 and 31 March 2008



Liabilities	30 Jun 08	31 Mar 08	Change		
	Baht'000	Baht'000	Baht'000	%	Ref.
Trade Creditors	367,636	328,571	39,065	12%	VIII
Related Creditors	-	520	(520)	(100%)	
Current Portion: L-T Borrowings	405,228	386,160	19,068	5%	IX
Other Current Liabilities	186,598	110,854	75,744	69%	х
Other Non-Current liabilities	8,171	4,553	3,618	80%	XI
L-T Borrowings	1,443,189	1,465,202	(22,013)	2%	IX
	2 440 822	2 205 860	444.000	5 0/	
Total Liabilities	2,410,822	2,295,860	114,962	5%	21



Consolidated balance sheets as at 30 June 2008 and 31 March 2008



Equity	30 Jun 08	31 Mar 08	Change			
	Baht'000	Baht'000	Baht'000	%	Ref.	
Share Capital & Share premium	7,014,633	7,014,633	-	-		
Reserves	32,774	32,774	-	-		
Shareholders Funds	1,923,576	1,465,615	457,961	32%		
Difference of translation adjustment	1,780	21,529	(19,749)	(92%)		
Minorities	235,156	225,510	9,646	5%	XII	
Total Equity	9,207,919	8,760,061	447,858	6%		
Total Liabilities + Equity	11,618,741	11,055,921	562,820	5%	22	



Analysis of consolidated balance sheet between 30 June 2008 and 31 March 2008 ...



	Cash consumed for payment of asset acquisitions and SPS costs.
-	
11	Increased due to: MTR2 resumed to operation in mid-quarter resulting in outstanding A/R of Baht 129 million at end of quarter, additional A/R from first time consolidation of Seascape Group of Baht 63 million, and increase in MOS's A/R of Baht 140 million
Ш	Increased due to purchase of necessary spare part stock for new vessel, Mermaid Sovereign of Baht 45
IV	Short-term loan to an associate, Worldclass Inspiration Sdn. Bhd. ("WCI") of Baht 32.1 million, bearing interest at the rate of Libor plus 3.5% per annum. The loan is unsecured and repayable at call. The loan is in MYR currency and changed from exchange rate translation using exchange rate at period
V	Decreased mainly settlement of advance for business expenses of Baht 34 million.
VI	Increased from: goodwill of 181 M.B from acquisition of Seasacpe Group last quarter, deposit for purchase of fixed assets of 130 M.B., profit sharing from AME of 10 M.B and additional deferred tax of
VII	MCREASE due to: refurbishment cost of MTR2 of Baht 350 million, 20% installment of ROV Quasar (second) of Baht 23 million, last payment for Mermaid Sovereign of 67 M.B., second installment for saturation diving system of 35 M.B. for Mermaid Asiana, purchase of other fixed assets of Baht 50 million, and from first time consolidation of Seascape's assets of Baht 20 million, less depreciation of
VIII	Bahr 164 M B Increased mainly from MTR2 return to operation and first time consolidation of Seascape Group.
IX	Net decreased mainly from loan repayment based on schedule, less unrealised loss on exchange rate from USD strengthening from 31.71 @ 31 Mar 08 to 33.32 @ 30 Jun 08.
Х	Increased mainly from outstanding non-trade payable from purchase of fixed assets of Baht 45 million, accrued VAT payable of Baht 30 million resulting from increase of revenue.
XI	Increased mainly from first time consolidation of Seascape Group in this quarter
XII	Increased mainly from 20% minority interest of Seascape Group 23

End



