

Mermaid Maritime Plc. Corporate Presentation

FY2015 Shareholders Forum Singapore, 31 March 2016



Disclaimer

This presentation has been prepared by Mermaid Maritime Plc. for shareholders, solely for information purposes.

The views expressed here contain some information derived from publicly available sources that have not been independently verified.

No representation or warranty is made as to the accuracy, completeness or reliability of the information. Any forward looking information in this presentation has been prepared on the basis of a number of assumptions which may prove to be incorrect.

This presentation should not be relied upon as a recommendation or forecast by Mermaid Maritime Plc. Nothing in this release should be construed as either an offer to sell or a solicitation or an offer to buy or sell shares in any jurisdiction.



Agenda

- 1. Mermaid Business Overview
- 2. Market Review
- 3. Financial Review
- 4. Business Outlook



Mermaid Business Overview



Who We Are & Our Leadership

We are one of the world's largest offshore oil and gas diving services companies



☑ A leading international specialist subsea and drilling services company listed on the Singapore Stock Exchange.

☑ Owner and operator of a diversified portfolio of subsea vessels and drilling rigs providing a complete suite of turnkey services.

☑ Quality customer base and competitive contract backlog providing earnings visibility.

☑ Excellent operational performance and proven track record with further opportunities for growth.



Mr. Prasert Bunsumpun Chairman of the Board

Over 30 years experience in the offshore oil and gas industry.

Distinguished career includes CEO of PTT Plc. and Chairman of PTT Exploration and Production Plc., Thailand's national oil and gas company.

Mr. Chalermchai Mahagitsiri Executive Vice Chairman & Chief Executive Officer

CEO of family holdings PM Groups Co. Ltd.

Proven track record of successfully managing and growing a variety of businesses including coffee, steel, copper, shipping, media, entertainment, resorts and golf courses.



We have a global footprint and a large asset base



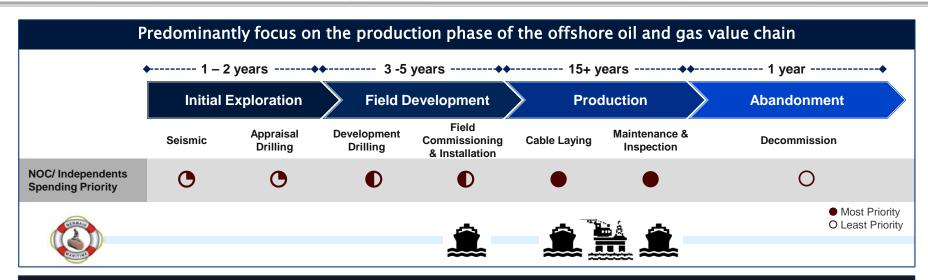
^{*} Includes 1 subsea vessel under construction and 5 subsea vessels on chartered-in

^{**} Includes 2 tender rigs under construction

^{*** 33.76%} ownership through Asia Offshore Drilling Limited



Our emphasis is on servicing lower oil cost producing areas, predominantly shallow waters



Emphasis on servicing lower oil cost producing regions (i.e. South East Asia, Middle East) where it is predominantly shallow water Ultra-deep Water **Deep Water Shallow Water** Tender rigs provide production drilling Platform Tender rig Drilling DP Jack-Up Tender ris Semisub Semisub capabilities and can work in any seabed condition Preferred over jack-ups due to flexibility & lower cost Established niche market and customer

acceptance in South East Asia and West

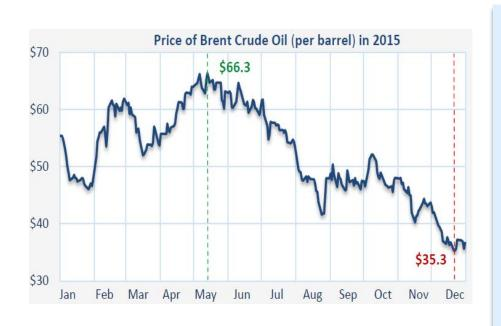
Africa



Market Review

2015 has been a challenging year for the Oil & Gas industry

Continuous decline in oil prices ...



... Driven by oversupply & lack of demand

- China's economic slowdown Has curbed appetite for commodities in general
- Saudi Arabia's protection of market share – Produces a 1/3rd of OPEC output and is keener on preserving its market shares than it is on cutting production to boost prices
- Rise of the US shale oil US now import less oil, adding to the glut on world markets



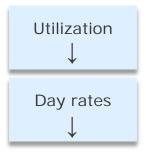
Mermaid's core businesses have not been immune to these global currents

Demand and Supply drivers

Impact

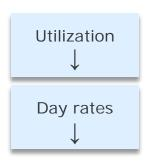


- Oil companies are downsizing their drilling capacity to match investments with cash flow
- ... While an oversupply of old and new rigs has kept both utilization and day rates low
- Estimated 92 floaters are stacked in a fleet of 310, 166 jack-up are stacked in a fleet of 498



Subsea

- In 2015, Major oil-producing customers have lowered or postponed CAPEX by around to 20 to 25% or ~US\$ 150Bn decline, resulting in weaker Subsea demand...
- ... A steady supply of vessels entering the market during the year has impacted vessel utilization and put additional pressure on sell rates





Well known Subsea names have gone out of business

Hallin Marine: Diving/ ROV with focus in Southeast Asia

After failing to sell, owner Superior Energy chose to liquidate in Oct 2014

Reef Subsea: Cable laying specialist with focus in North Sea

Filed for bankruptcy in Feb 2015

Endeavour International, a
Houston-based oil and gas company
Filed for Chapter 11 bankruptcy
protection

Cal Dive International: Diving/ ROV, pipe lay with focus in North America Filed for Chapter 11 bankruptcy protection in Mar 2015

11



In light of outlook, we recalibrated our Strategy

2-pronged strategy

Description

Strengthen the Core



- Short term / tactical approach
- Driven by two essential pillars
 - Revenue protection
 - Cash preservation
- Supported by a solid foundation of a streamlined and standardized organization

Position for Growth



- Longer-term strategy
- Based on a gradual and focused value chain move to higher value engineering driven segments i.e. Cable Lay business
- We are also in the initial states of implementing selective geographical expansion program

Implementation of Strategy delivered promising results



Financial Review



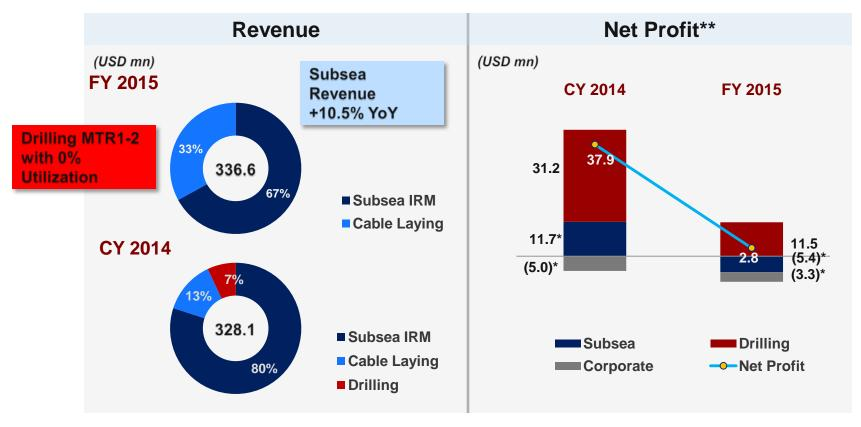
In FY15, Mermaid showed positive EBITDA & Net Profits before Impairment/Extra. Items

USD mn	FY 2015	CY 2014	Δ %
Turnover	336.6	328.1	2.6
EBITDA *	18.9	45.7	(58.6)
Profit from Operations (excluding non-recurring items)	6.7	47.0	(85.7)
Profit from Operations	(227.4)	45.5	(599.8)
EBIT	(177.0)	14.5	(1,320.7)
Associates & JV Equity Income	(50.4)	31.0	(262.6)
Finance Cost	(3.4)	(3.7)	(8.1)
Profit before Tax	(230.8)	41.8	(652.2)
Tax	(0.5)	(5.5)	(90.9)
Net Profit (excluding non-recurring items)	2.8	37.8	(92.6)
Net Profit	(231.3)	36.3	(737.2)
EPS (US cents)	(16.2)	2.6	(723.1)

^{*} Excluding impairment loss



Subsea was the main revenue growth engine – Drilling faced challenges

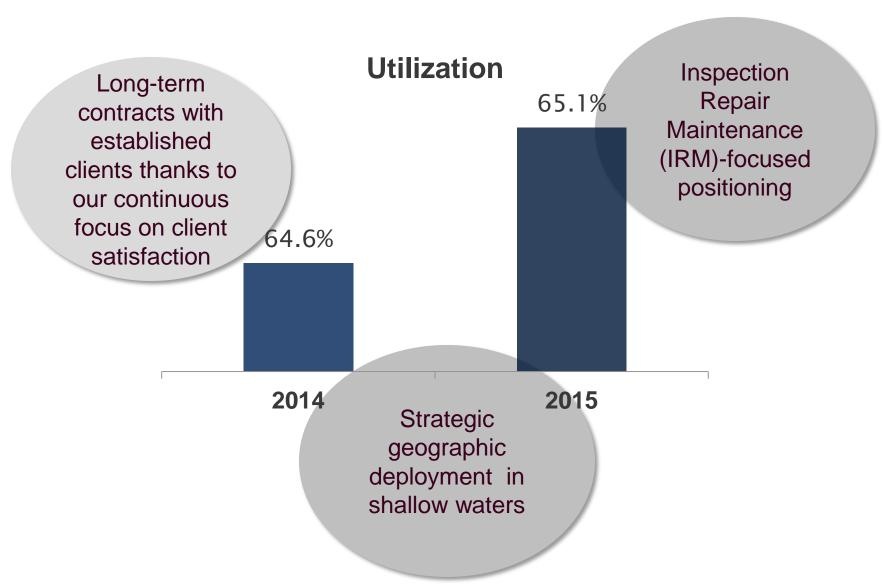


^{*} Adjusted for group internal FX translation loss of USD 15.4m booked under corporate (FX gain for subsea) in FY2015 and USD 6.8m in CY2014 for Thai-denominated debt by holding company (corporate) to subsea subsidiary

^{**} Excluding impairment loss and extraordinary item



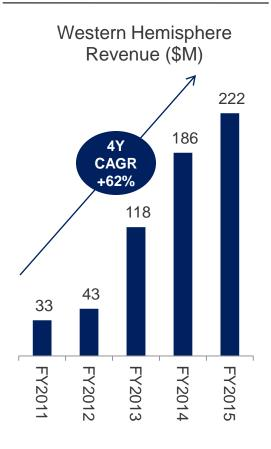
We saw a year-on-year increase in average utilization of subsea owned assets



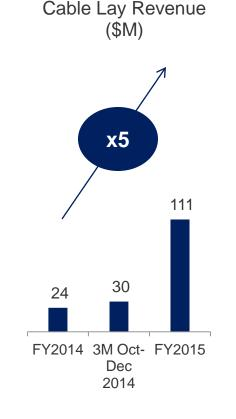


Subsea: Western Hemisphere remains on high growth trajectory

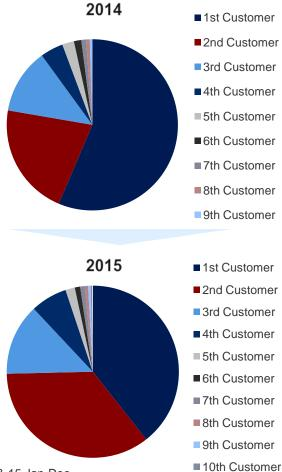




Boosted by Cable Lay last 2Y



And increasingly diversified revenue base



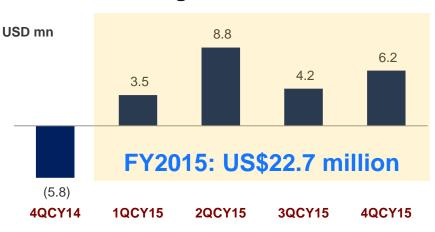
Note: FY11-13 Oct-Sep / FY14 & 15 Jan-Dec

■11th Customer¹⁷



Cable Laying: 4th consecutive quarter of positive contribution

Contribution Margin



- Cable laying business continues to perform well
- Solid client traction; new enquiries for prospective contracts
- Better execution post initial steep learning curve, and as the group tightened project and risk management process
- Offers diversification opportunity beyond Oil and Gas

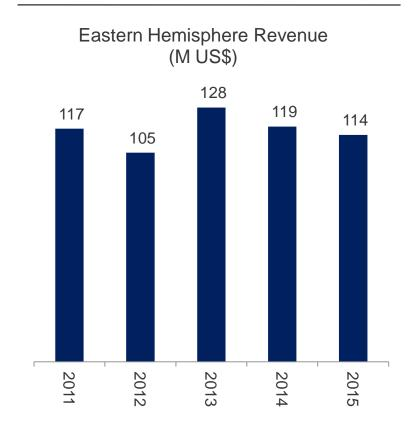
Project Names:	Operation Time line
1. Saipem Wasit Cable lay Supporter	Aug'14 - Jan'15
2. LS Cable lay	
- Daya II 1st Line	Sep'14 - Jan'15
- BE808 2nd Line	Apr'15 - Jul'15
- BE808 Protector Shell	Aug'15 - Oct'15
3. Saipem UMB Umbilicals	Dec'14 - Mar'15
4. Saipem DSV (BE806)	
- Phase 1	Oct'14 - Dec'14
- Phase 2	Feb'15 - Jul'15
5. Saipem 3PDM (Mubarak Supporter)	Feb'15 -Jul'15
6. McDermott Mubarak Supporter	Aug'15 - Dec'15



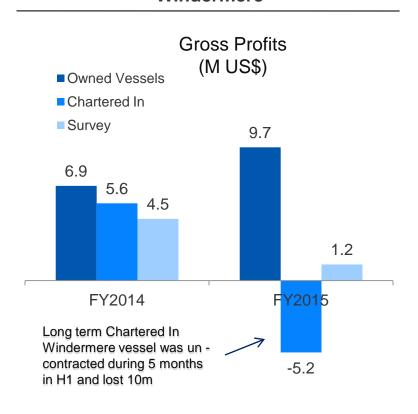
While revenue of East comparatively more stable

FY15 Gross profit impacted by Windermere

Stable Revenue



FY15 Gross Profits impacted by Windermere

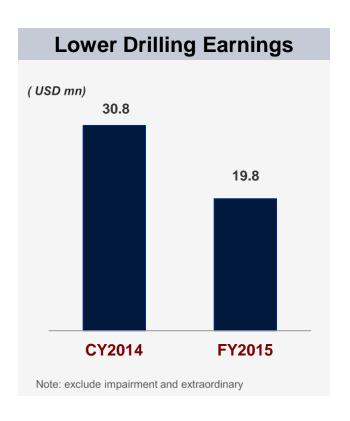


Risk Management measures now implemented to mitigate exposures on long term chartered in vessels

www.mermaid-maritime.com Note: FY11-14 Oct-Sep / FY15 Jan-Dec 19



Excluding impairment & extraordinary item, AOD would have contributed 19.8m despite rate reduction

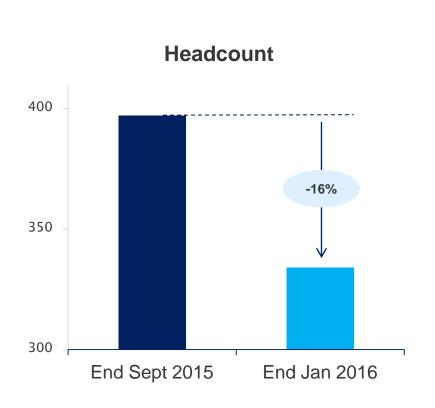


- Average utilization remains high; 100% in 4Q2015 and 98% for the year 2015
- Rate reduction effective on 1st of April and resulting bareboat charter decrease led to USD (9)Mn loss sharing in Q4 (retroactive adjustment)
- Extraordinary items booked in Q4
 - 1. \$65mn non-cash share of loss on impairment
 - 2. \$5.7mn loss on previous year equity dilution



Implementation of costs savings initiatives accelerated

Organization Rightsizing



Comments

- Headcount adjusted to reflect level of activity
- Continued consolidation and integration of both Western and Eastern Hemispheres' operations to reduce overheads and increase productivity
- Reorganize around efficiency and talent retention

Note: Figures based on headcount on payroll



22

In line w/ principles of transparency & as required by accounting standards, we conducted an impairment test

Accounting standards

Standards require to conduct impairment review if any indication of potential impairment

Review performed by comparing Net Book Value ('NBV') w. Recoverable amount

Recoverable amount is determined by higher of

- Fair value less cost to sell ('FVLCTS') and
- Value in use ('ViU')

ViU calculated using a Discounted Cash Flow model ('DCF') over life time of asset

Outlook

O&G industry continues to experience significant challenges in light of the current oil price

Continued reduced oil and gas spending, activity and contract awards anticipated across the subsea and offshore drilling services

Supply and demand imbalance will continue to put pressure on utilization and pricing

3rd Party Review & Total Result

We engaged an International Accounting Firm, one of Big 4, to review our impairment test methodology and assumptions

Following

- (i) Management's analysis
- (ii) 3rd party review by an international accounting firm, one of Big 4, and
- (iii) Validation from External Auditor,

we booked total 228.5m non-cash provisions for impairment on assets as well as share of losses in AOD driven by a similar impairment exercise



The Group remains Operating Cash Flow positive

USD mn		FY 2015	CY 2014	
CASH FLOW FROM OPERATING ACTIVITIES				
Before Changes in Working Capita	al	34.4	51.8	
Changes in Working Capital	Mainly due to decrease in payables in Western	7 (18.0)	(3.7)	
Tax Paid	Hemisphere (on-going large cable lay projects	(6.6)	(10.4)	
Others	end 2014)	(3.6)	(3.7)	
		6.2	34.0	
CASH FLOW FROM INVESTING ACTIVITIES				
Dividend and Interest received	25M of DD Cap	7.0	0.4	
Capital Expenditure, Investments and Deposit		(26.6)	(86.8)	
		(19.6)	(86.4)	
FREE CASH FLOW		(13.4)	(52.4)	



Our balance sheet has healthy liquidity and limited leverage

USD mn	31 Dec 2015	31 Dec 2014	∆ (%)	
Current Assets	199.0	228.8	(13.0)	
Non-Current Assets	300.8	534.5	(43.7)	
Total Assets	499.8	763.3	(34.5)	
Current Liabilities	172.9	87.4	97.8	
Non-Current Liabilities	5.9	110.0	(94.6)	
Total Liabilities	178.8	197.4	(9.4)	
Total Equity	321.0	565.9	(43.3)	
Property, Plant and Equipment	214.3	378.3	(43.4)	
Bank Balances, Deposits & Cash	63.3	93.4	(32.2)	
Total Borrowings	107.4	112.7	(4.7)	
USD mn	31 Dec 2015	31 Dec 2014	30 Sep 2014	
Interest Bearing Debt				
Asset-backed Financing	97.4	103.3	107.3	
Unsecured Loan	10.0	9.4	10.1	
	107.4	112.7	117.4	
Cash and Cash Equivalent	(63.3)	(93.4)	(84.9)	
Net Debt / (Cash)	44.1	19.3	32.5	
Shareholder Funds	321.0	565.9	561.8	

13.7%

3.4%

Net Gearing

Liquidity indicators

- Cash Balance = USD 63.3mn
- Current Ratio
 - 1.15x
 - 2.48x (if adjust for reclassified LT portion of loans to current)

Leverage Ratio

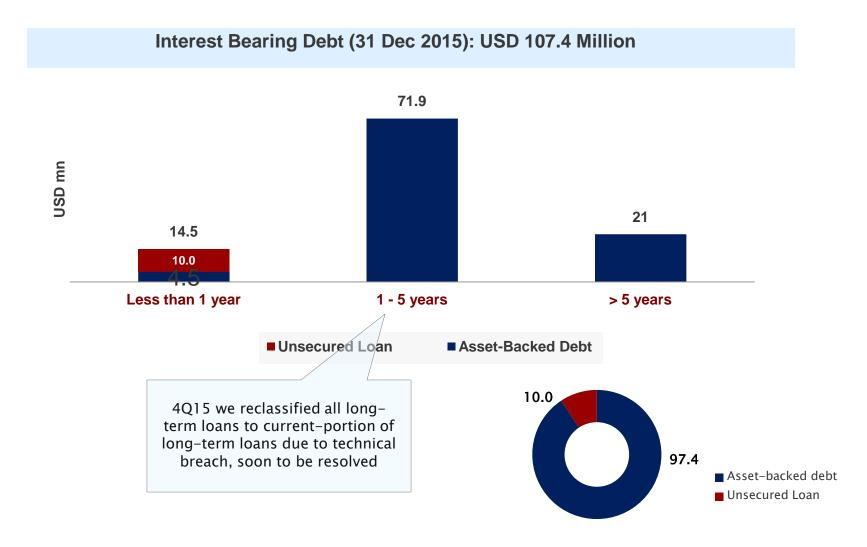
- Debt to Equity Ratio = 0.55x
- Net Gearing = 13.7%
- DSCR = 1.13x

5.8%



25

Debt Maturity Profile





Business Outlook



Business Outlook

- 1. The global oil and gas industry continues to experience significant challenges in light of the current oil price environment
- 2. Demand for Subsea Services will remain under pressure in 2016 Demand will vary depending on geographical locations
- 3. Indeed, demand in the shallow water segment such as the Middle East, South East Asia, West Africa and the Mexico regions likely to be comparatively less affected
- 4. The Group continues to tender aggressively for contracts, and will take advantage of the weak markets for opportunistic business created by the exit of its competitors and the available supply of chartered-in vessels



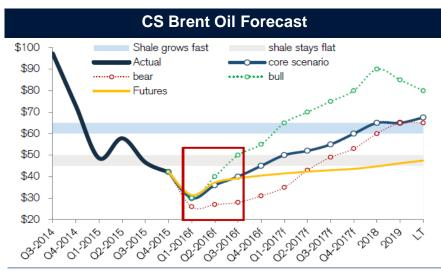
28

Business Outlook

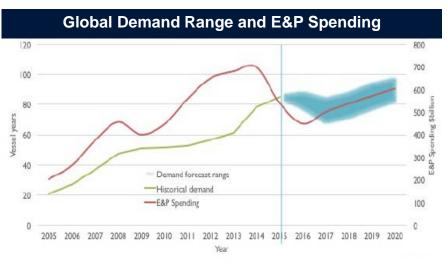
- 5. In the drilling business, demand for tender assisted drilling should continue to fall all throughout 2016 and 2017.
- 6. Modern units will probably be the only ones with access to employment. Whilst on the other hand, contractors of elder units are increasingly leaning towards recycling of their older assets for scrap
- 7. The Group continues to market the new tender rigs, 'MTR-3' and 'MTR-4', for production drilling contracts
- 8. 'MTR-1' and 'MTR-2' are cold stacked and marketed for sale
- Asia Offshore Drilling, 3 high specification jack-up drilling rigs averaged utilization of 98 percent in FY15. Negotiations on contract extension are on-going
- 10. Given challenging market conditions, the Group immediate focus is the Strengthen the Core



E&P Spending Cut in 2016 from Weak Oil Price Environment



Source: the BLOOMBERG PROFESSIONAL™ service, Credit Suisse estimates

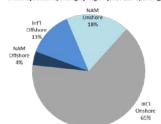


- Credit Suisse forecast Brent oil to average \$36.25 in 2016
- According to Strategic Offshore research, E&P spending to be cut by 19% in 2016
- Offshore represents around 17% of total E&P spending where total offshore well spend fall to an estimated USD \$72.3 Bn

Estimated Upstream Offshore Spending by Region

Total Offshore Well Spend (\$bn)			% Change		
Region	2014	2015E	2016E	'14 vs'15	'15 vs'16
Africa	19.1	15.5	12.2	-19%	-21%
Europe	17.8	15.4	11.5	-13%	-25%
India, Asia & Australia	21.2	16.1	7.3	-24%	-55%
Latin America	22.7	19.1	17.0	-16%	-11%
Middle East	10.0	9.6	7.8	-4%	-19%
North America	18.8	17.2	15.0	-9%	-12%
Russia/FSU	0.8	0.0	1.5	-100%	0%
Total	110.4	92.9	72.3	-16%	-22%

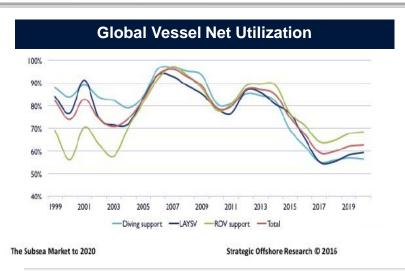




The Subsea Market to 2020 Strategic Offshore Research © 2016

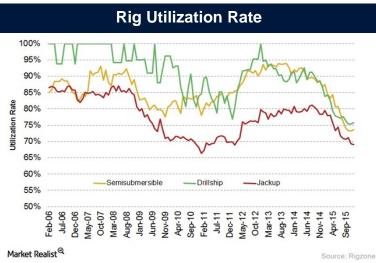


Subsea and Offshore Drilling Business Outlook



Subsea Market

- · Overall utilization rates are expected to get lower
- Demand for subsea services will further tumble down in 2016
- Phasing out a few older units impacted the contractors' operations, but it did not fully compensate for a historically weak demand
- Foresees an increasing oil price by early 2017 combined with very low rates should refresh the demand for maintenance and underwater services in the shallow water segment



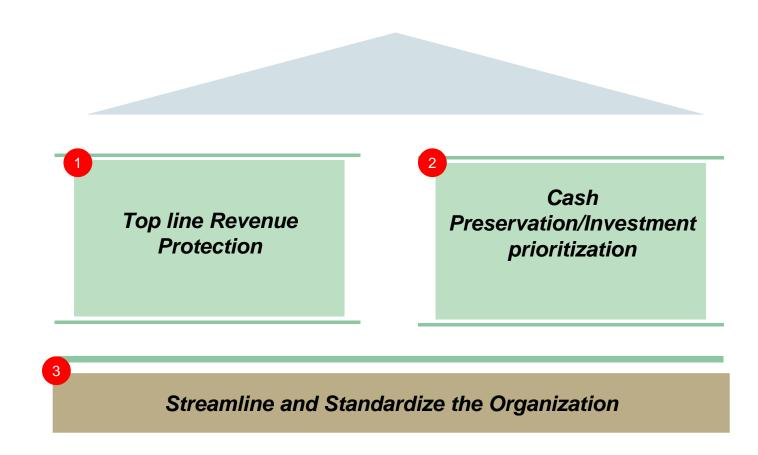
Offshore Drilling Market

- Market Downturn
- Rig day rates having plummeted as a function of the significant oversupply
- About 100 of all 130 Jack-ups on order are said to have no contract secured so far
- Many drilling contractors have entered into agreements with shipyards to extend rig delivery for several months or years



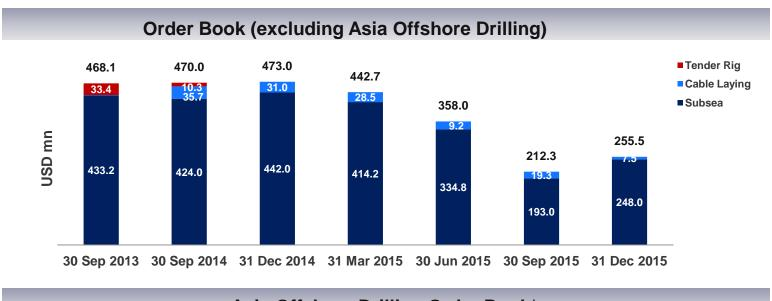
31

Immediate priority is to strengthen the core

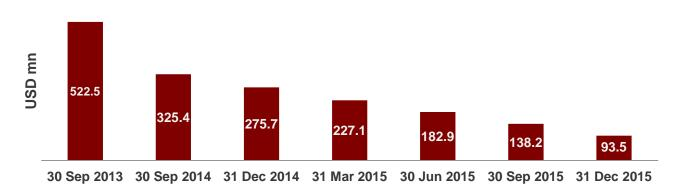




Order book stands at USD255.5m



Asia Offshore Drilling Order Book*



* Mermaid Maritime owns 33.76% stake in Asia Offshore Drilling

32





Maintain high client service engagement standards to maximize utilization in core markets

Consistently maintained utilization...

Owned Fleet Utilization
69.1% 67.9% 68.7% 66.8% 68.0%



Track record of quality service

Annual Safety Statistic Summary

Medical Treatment Cases (MTC) Lost Times Incidents (LTI) & Fatality (FAT) 10 5 2010 2011 2012 2013 2014 2015

Received an award from CUEL Ltd, in recognition of Mermaid's <u>outstanding safety performance over</u> <u>its ten years of service</u>

Mermaid Commander completed CUEL Installation contract for 10th consecutive year in Gulf of Thailand without a Lost Time Injury (LTI).





Target



Reduction

Phase 2 of Costs Savings launched

Retire aging and un-competitive assets Non • If no beneficial employment or sale opportunity, cold stack to: Non utilized assets sold or performing Minimize cash outlay cold stacked • While lower depreciation resulting from impairment will limit P&L assets impact Reduce Marine Crew and Dive Technician expenses Vessel Increase variable component of selected expense categories to -5 to -10% YoY on Active Running align expenses with utilization Vessels Costs • Further negotiate with suppliers to reduce expenses linked to asset market values or net book values Further right-size organization to align with business activity -15 to -20% SG&A All categories targeted for reduction (i.e. Travel & YoY

Entertainment, accommodation, communications & supplies)

Centralize functions to realize economies of scale

Description



THANK YOU

MERMAID MARITIME PLC.

26/28-29 Orakarn Building 10th Floor Soi Chidlom, Ploenchit Road, Lumpinee Pathumwan, Bangkok. 10330 Thailand Website: http://www.mermaid-maritime.com

Investor Relations

ir@mermaid-maritime.com